
NJ Components Co., Ltd.

Multi-layer Power Inductor : MIPSZ2016DxxFR sereis



MIPSZ2016DxxFR series (2.0 x 1.6 x 1.0mm max)

Specifications

Features

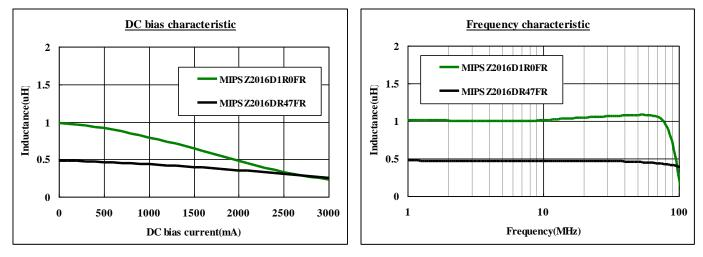
- 2.0x1.6 mm and 1.0 mm in height (compact size): CAE and fine printing technology made this compact size possible
- Stable minimum DC resistance in the class
- High speed mounting: Using SMT mounter makes less than a second mounting possible
- Excellent mounting strength by SMD chip making
- Reduced noise over 2/3 of coil inductor by optimal design of CAD
- Completely lead-free product and support lead-free solder

Applications

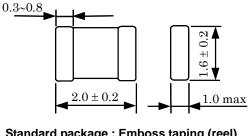
• DC-DC converters and power modules used for the following equipments. Compact electrical instruments such as cellular phones, DSC, DVC, PDA, DVD and HDD.

Product name	MIPSZ2016D	
	1R0FR	R47FR
Inductance(µH)at 1MHz	1.0 <u>+</u> 30%	0.47 <u>+</u> 30%
DC resistance(ohm)	0.055 <u>+</u> 30%	0.040 <u>+</u> 30%
Rated current(A)_typ.*1	2.2	2.6
Rated current(A)_typ.*2	1.3	2.2

Rated current_*1 : In case temperature rise to 40°C due to self-heating. Operating temperature range: -40~85°C Rated current_*2 : The saturation current : L=-30% down from initial L value.

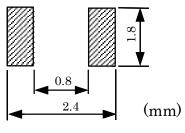


Shapes and Dimensions



Standard package : Emboss taping (reel)

Recommended land pattern



The description in this catalogue is subject to change without notice. As of Jul, 2019